

NuPower Xtender[™] 12C04A L- & S-Band Bidirectional Amplifier

15 Watt CW 2.5 Watts Linear, 5% EVM @ 34 dBm 1.0 GHz - 2.5 GHz



P/N: NW-BA-12C04A

(includes NW-BA-ACC-CB09MA)

The NuPower Xtender[™] 12C04A is a small, lightweight, and power-efficient bidirectional amplifier ideal for extending the communication range of half-duplex L- or S-band transceivers running constant-envelope or near-constant-envelope waveforms. The bidirectional amplifier generates 15 Watts of RF power from 1000 to 2500 MHz in transmit mode and the integrated low-noise amplifier provides a minimum of 13 dB of gain in receive mode.

Based on the latest gallium nitride (GaN) technology, the Xtender offers greater than 30% power efficiency at most frequencies and its compact size makes it ideal for integration into space-constrained platforms. Adjacent radio frequency bands, such as the popular 900 MHz Industrial, Scientific and Medical (ISM) band, are also supported by the bidirectional PA, at lower peak power levels.

Accepting a +5 dBm RF input, the Xtender provides 35 dB of gain. The Xtender also features overvoltage and reverse-voltage protection and operates over a wide temperature range of -30 to +60 °C.

Extend your operational communication range with NuPower[™] amplifiers from NuWaves RF Solutions.

Features

- 15 Watts RF Output Power
- 1.0 to 2.5 GHz
- Bidirectional Operation
- 35 dB of Transmit Gain
- 13 dB Gain LNA

- Fast T/R Mode Switching with Auto-Sensing or Manual T/R Line
- Small Form Factor
- High Efficiency GaN Technology
- Over-Voltage & Reverse-Voltage Protection

Applications

- Unmanned Aircraft Systems (UAS) -Group 2 and Group 3
- Unmanned Ground Vehicles (UGV)
- RF Communication Systems
- Software Defined Radios

NuPower Xtender[™]12C04A BDA

Specifications

Absolute Maximums

Parameter	Rating	Unit
Max Device Voltage	32	V
Max Device Current	3.5	А
Max RF Input Power, $Z_L = 50 \ \Omega$	10	dBm
Max Operating Temperature (ambient)	60	°C
Max Operating Temperature (baseplate)	85	°C
Max Storage Temperature	85	°C

Export Classification	
EAR99	

Electrical Specifications - Operational @ 28 VDC, 25 °C, Zs=ZL=50 Ω

Parameter	Symbol	Min	Тур	Max	Unit	Condition
Operating Frequency	BW	1000		2500	MHz	
Switching Speed	TX _{ON/OFF}			1.5	μS	10% to 90%
Operating Voltage	VDC	11	28	32	V	
Operating Current	I _{DD}		2.3	2.75	A	CW, Pin = $+5 \text{ dBm}$
Module Efficiency			30		%	CW, Pin = $+5 \text{ dBm}$

Electrical Specifications - Transmit @ 28 VDC, 25 °C, Zs=ZL=50 Ω

		÷ ,				
Parameter	Symbol	Min	Тур	Мах	Unit	Condition
RF Output Power, Linear	PL		2.5		W	802.11g, 10 MHz BW, 16 QAM
RF Output Power, Psat	Psat	12	15		W	CW, Pin = $+5 \text{ dBm}$
Transmit Gain	G		35		dB	CW, Pin = $+5 \text{ dBm}$
Transmit Gain Flatness	ΔG				dB	CW, Pin = $+5 \text{ dBm}$
2nd Harmonic				-13	dBc	CW, Pin = $+5 \text{ dBm}$
Spurious Emissions					dBc	CW, Pin = $+5 \text{ dBm}$
Nominal Input Drive Level	P _{IN}		5		dBm	CW, Pin = $+5 \text{ dBm}$
Transmit Current	I _{TX}		2.3	2.75	A	CW, Pin = $+5 \text{ dBm}$
Transmit Output Mismatch VSWR						CW, Pin = $+5 \text{ dBm}$
Transmit Input VSWR						CW, Pin = $+5 \text{ dBm}$

Electrical Specifications - Receive @ 28 VDC, 25 °C, Z_S=Z_L=50 Ω

Parameter	Symbol	Min	Тур	Max	Unit	Condition
Receive P1dB	P1dB					
Receive Gain	G		13		dB	
Receive Gain Flatness	ΔG				dB	
Receive Current	I _{RX}		100		mA	
Receive Noise Figure	NF		3.5			

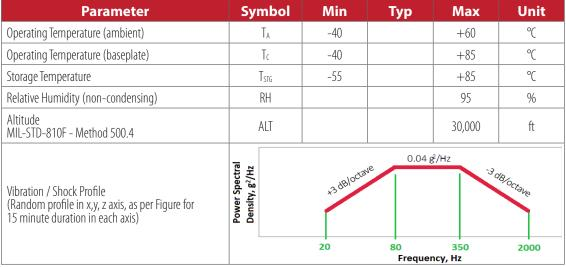
NuPower Xtender™12C04A BDA

Specifications (cont.)

Mechanical Specifications

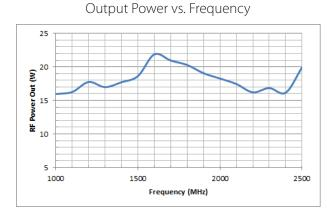
Parameter	Value	Unit	Limits
Dimensions	3.0 x 2.0 x 1.16	in	Max
Weight	5.8	0Z	Max
RF Connectors, Input/Output	SMA Female		
Interface Connector	Micro-D, 9-pin Socket		
Cooling	Adequate Heatsink Required		

Environmental Specifications

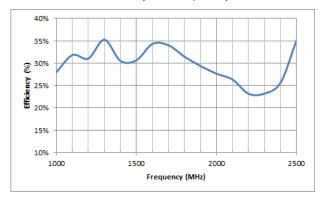


Performance Plots

Test Conditions: +28 VDC, +25 °C, $Z_S=Z_L=50$ Ω

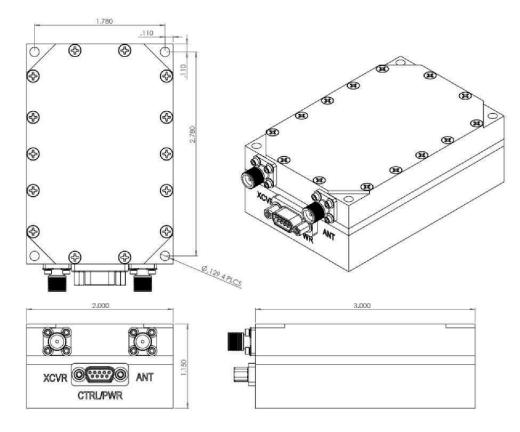


Efficiency vs. Frequency



NuPower Xtender[™]12C04A BDA

Mechanical Outline



Accessory Part Numbers

Part Number	Description
NW-FL-05LPLE-2500-SFSF-M01	Harmonic Filter Module
NW-BA-ACC-CB09MA	Standard Interface Cable Assembly – Flying Leads (included with module)
NW-BA-ACC-CT09MA	Upgraded Interface Cable Assembly – Banana Plug Termination
NW-BA-ACC-KT01	Accessory Kit, which includes Fan–Cooled Heatsink and Upgraded Interface Cable
NW-BA-ACC-HS02	Heatsink with Integrated Fan

Pinout

Function	I/O	Pin
DC Power (+11 to +32 Volts)		1, 2, 9
Ground		3, 4, 5
RS-485 Data Transmit	0	6
RS-485 Data Receive		7
Transmit/Receive Source or Sink	1/0	8

For information on product disposal (end-of-life), please refer to this document: https://nuwaves.com/wp-content/uploads/Product-Disposal-End-of-Life.pdf

Contact NuWaves



NuWaves RF Solutions 132 Edison Drive Middletown, OH 45044

www.nuwaves.com sales@nuwaves.com 513.360.0800



Rev 081220 @2020 NuWaves Ltd. Specifications subject to change without notice. Export of NuWaves Ltd. products are subject to U.S. export controls. U.S. export licenses may be required.