

HMI Solution & Graphic Products

?

Specifications

....

Intelligent Display 7"

Resistive Touchscreen

SPECIFICATION INTELLIGENT DISPLAY 7" WVGA 400 cd

Contents

CHAPTER 1: VERSIONS HISTORY	2
CHAPTER 2: GENERAL DESCRIPTION	3
CHAPTER 3: SPECIFICATION OF THE INTELLIGENT DISPLAY	3
MECHANICAL AND ENVIRONMENTAL CHARACTERISTICS	3
FUNCTIONAL CHARACTERISTICS	3
CHAPTER 4: DESCRIPTION OF CONNECTIONS	4
CONNECTOR N°1: USB HOST	4
CONNECTOR N°2: RS232 TTL OR CAN	5
CONNECTOR N°3: RS232 PC	5
CHAPTER 5: MECHANICAL DESCRIPTION	6
CHAPTER 6: CLAIRITEC'S CONTACT	7

Chapter 1: Versions history

Reference	Modifications	Date
DOC-20140414-1A-UK	Creation	04/04/2014
DOC-20140414-1B-UK	Add storage temperature	29/04/2014
DOC-20140414-1C-UK	Add horizontal / vertical flip. Fix consumption.	23/06/2014
DOC-20140414-1D-UK	Add inrush current and update power supply	25/08/2017
DOC-20140414-1E-UK	Company and contact information	27/08/2017
DOC-20141125-1F-UK	Add video connectors reference for real time video versions	10/04/2019

Classification: CONFIDENTIAL	Copy or communication inhibited without written authorization from Clairitec	
CLAIRITEC 04/04/2014	DOC-20140404-1F-UK	Page 2 / 9

Chapter 2: General description

The Intelligent Display is a "Plug & Play" graphic display module developed & produced in France.

It consists of a TFT-LCD 7 "WVGA (800 x 480 pixels) touchscreen display with integrated HMI board from CLAIRITEC and a metal protective cover.

The Intelligent Display is EMC compliant and withstands a temperature range from -20°C to +70°C.

It can fit easily into electronic equipment thanks to its 4 fixing points.

Chapter 3: Specification of the intelligent display

MECHANICAL AND ENVIRONMENTAL CHARACTERISTICS

Item	Specifications
Size	7" Diagonal
Resolution	800 x RGB x 480 dots (WVGA)
Viewing direction	6 o'clock
Viewing area	155.3 (W) x 94.3 (H) mm
Horizontal / Vertical flip	Not available
Backlight	White LED
Brightness	400 cd/m ²
Viewing angle (typ.)	120° Vertical / 140° Horizontal
Touch screen	4-wire resistive / 1 million touch times by finger
Operating temperature	-20°C ~ +70°C
Storage temperature	-30°C ~ +80°C
EMC compliant	NF-EN55022 class B (Frequency range 150 kHz to 2 GHz)
	NF-EN61000-4-2 (8 kV contact discharge / 15 kV air discharge)
	NF-EN61000-4-3 (Frequency range : 30 MHz to 1 GHz – 10 V/m)
Outline dimension	186.8 (W) x 104.4 (H) x 17.7 (D) mm
Weight	400 g. for stainless steel protective cover


FUNCTIONAL CHARACTERISTICS

Item	Specifications
Color LCD Management	262k colors (display) – 16M (controller)
	TFT transmissive active matrix
Touchscreen Management	Advanced clicking area processing
Graphic Engine	Advanced display algorithms
Graphic pages Management	Two pages dynamically managed
Storage Memory	32 Mb
Graphical Layout Management	GraphConverter®3 software tool enables you to build your HMI's
	graphic library and upload it in the board flash memory
Communication Bus	RS232 serial (9600bds to 355Kbds)
	CAN 2.0B (100Kbds to 500Kbds)
	USB
Power Supply	5V (+/-2%) or 6-36V +/- 5%
Inrush current (5V version only)	1.5A / 500us
Maximum Consumption	4.5W

CLAIRITEC 04/04/2014	DOC-20140404-1F-UK	Page 3 / 9
Classification: CONFIDENTIAL	Copy or communication inhibited without written authorization from Clairitec	

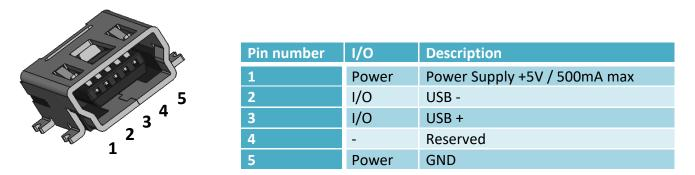
Chapter 4: Description of connections

The Clairitec Intelligent Display has three communication connectors as shown in the photo below:



CONNECTOR N°1: USB

This connector allows you to update firmware, and the graphics chart via a computer or a USB key. Thanks to its transfer via USB, the loading time is decreased. Requires a standard adapter USB -> mini USB, available in the starter kit.



CLAIRITEC 04/04/2014	DOC-20140404-1F-UK	Page 4 / 9
Classification: CONFIDENTIAL	Copy or communication inhibited without written authorization from Clairitec	

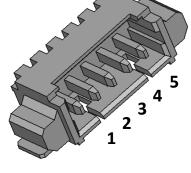
CONNECTOR N°2: RS232 TTL OR CAN

Connection Interface for serial communication EIA / RS232E or CAN2.0B between the Clairitec HMI board and your application board.

- \rightarrow Update the firmware with the RS232 SpiderGraph protocol,
- \rightarrow Update your graphic chart with the RS232 SpiderGraph protocol,
- \rightarrow Send and receive commands with the RS232 or Can2.0B SpiderGraph protocol.

<u>PCB base reference</u>: Wurth: 653105131822 Molex: 53261-0571

<u>Matting model</u>: Wurth: 653005113322 Molex: 51021-0500



Pin number	I/O	Description
1	Power	Power Supply +12V
2	Power	GND
3	I/O	RS232 TTL TX or CAN H
4	I/O	RS232 TTL RX or CAN L
5	Power	GND

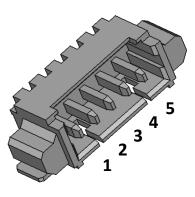
CONNECTOR N°3: RS232 PC

Connection Interface for serial communication EIA / RS232E between the Clairitec HMI board and your application board.

- \rightarrow Update the firmware with the RS232 SpiderGraph protocol,
- ightarrow Update your graphic chart with the RS232 SpiderGraph protocol,
- ightarrow Send and receive commands with the RS232 SpiderGraph protocol.

<u>PCB base reference</u>: Wurth: 653105131822 Molex: 53261-0571

<u>Matting model</u>: Wurth: 653005113322 Molex: 51021-0500



Pin number	I/O	Description
1	Power	Power Supply +12V
2	Power	GND
3	0	RS232 TX (EIA/232)
4	I	RS232 RX (EIA/232)
5	Power	GND

CLAIRITEC 04/04/2014	DOC-20140404-1F-UK	Page 5 / 9
Classification: CONFIDENTIAL	Copy or communication inhibited without written authorization from Clairitec	

CLAIRITEC

CONNECTOR N°4: ONLY FOR REAL TIME VIDEO VERSIONS

Connection interface for real time analogic video streaming (NTSC or PAL).





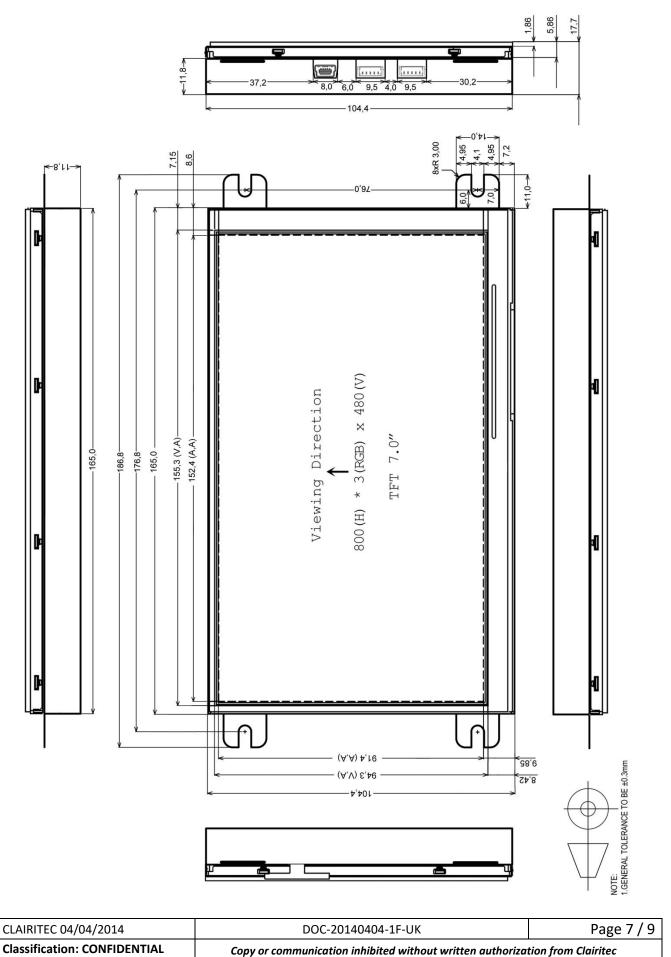
PCB base reference: Samtec: MCX7–J–P–H–ST

<u>Matting model</u>: Samtec: RF179 + 75 ohm cable <u>https://www.samtec.com/products/rf179</u>

CLAIRITEC 04/04/2014	DOC-20140404-1F-UK	Page 6 / 9	
Classification: CONFIDENTIAL	Copy or communication inhibited without written authorization from Clairitec		

Chapter 5: Mechanical description

Unit: mm



CLAIRITEC

Chapter 6: Clairitec's contact

Clairitec

CLAIRITEC 11 avenue Henri Becquerel 33700 Mérignac FRANCE

Website: www.clairitec.com

Clairitec services

Customer relation service: contact@clairitec.com

Technical support service: support@clairitec.com

CLAIRITEC 04/04/2014	DOC-20140404-1F-UK	Page 8 / 9
Classification: CONFIDENTIAL	Copy or communication inhibited without written authorization from Clairitec	











1

11, avenue Henri Bequerel - 33700 - MERIGNAC - FRANCE

Email: contact@clairitec.com www.clairitec.com