



DPDT Ramses N 3GHz Latching Self-cut-off Indicators 28Vdc TTL

Diodes D-sub connector with bracket

PAGE 1/2 ISSUE 22-03-22 SERIE : DPDT PART NUMBER : R577063105

# RF CHARACTERISTICS

Frequency range : 0 - 3 GHz Impedance : 50 Ohms

Frequency (GHz)	DC - 1	1 - 2	2 - 3
VSWR max	1.15	1.20	1.25
Insertion loss max	0.15 dB	0.20 dB	0.25 dB
Isolation min	85 dB	80 dB	75 dB
Average power (*)	700 W	500 W	400 W

#### **ELECTRICAL CHARACTERISTICS**

Actuator : LATCHING
Nominal current \*\* : 125 mA

Actuator voltage (Vcc) : 28V (24 to 30V)

Terminals : 9 pins D-SUB male connector

 $\begin{array}{ll} \mbox{Indicator rating} & : \mbox{1 W / 30 V / 100 mA} \\ \mbox{Self cut-off time} & : \mbox{40 ms} < \mbox{CT} < \mbox{120 ms} \\ \end{array}$ 

TTL inputs (E) - High level : 2.2 to 5.5 V / 800 $\mu$ A at 5.5 V

- Low level : 0 to 0.8 V / 20 $\mu$ A at 0.8 V

# MECHANICAL CHARACTERISTICS

Connectors : N female per MIL-C 39012

Life : 2.5 million cycles

Switching Time\*\*\* : < 15 ms

Construction : Splashproof

Weight : < 215 g

### **ENVIRONMENTAL CHARACTERISTICS**

Operating temperature range : -40°C to +85°C
Storage temperature range : -55°C to +85°C

(\* Average power at 25°C per RF Path)

(\*\* At 25° C ±10%)

(\*\*\* Nominal voltage; 25° C)

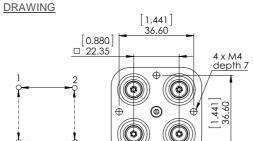


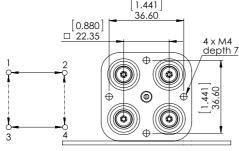


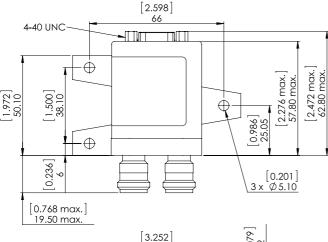


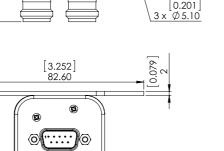
DPDT Ramses N 3GHz Latching Self-cut-off Indicators 28Vdc TTL Diodes D-sub connector with bracket

PAGE **2/2** ISSUE **22-03-22** SERIE: DPDT PART NUMBER: **R577063105** 





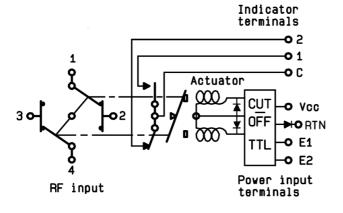




General tolerances: ±0,5 mm [0,02 in]

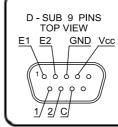
1.748

# SCHEMATIC DIAGRAM





# LABEL



**RADIALL®** R577063105 0 - 3 GHz Un: 28V Lot : \_ \_ \_ \_

TTL input	RF Continuity	Ind.
E1=1 / E2=0	$1 \leftrightarrow 3 / 2 \leftrightarrow 4$	C.1
E1=0 / E2=1	$1 \leftrightarrow 2 \ / \ 3 \leftrightarrow 4$	C.2
E1=0 / E2=0	Memory	-
E1=1 / E2=1	Forbidden	-